Research article

Open Access Effects of clinical pathways in the joint replacement: a meta-analysis A Barbieri¹, K Vanhaecht², P Van Herck², W Sermeus², F Faggiano¹,

S Marchisio³ and M Panella^{*1,4}

Address: 1Department of Clinical and Experimental Medicine, University of Eastern Piedmont 'A. Avogadro', Novara, Italy, 2Center for Health Services and Nursing Research, Catholic University Leuven, Leuven, Belgium, ³Department of Public Health, University Politecnica delle Marche, Ancona, Italy and ⁴Sainte Rita Hospital Trust, Vercelli, Italy

Email: A Barbieri - antonietta.barbieri@med.unipmn.it; K Vanhaecht - kris.vanhaecht@med.kuleuven.be; P Van Herck - pieter.vanherck@med.kuleuven.be; W Sermeus - walter.sermeus@med.kuleuven.be; F Faggiano - fabrizio.faggiano@med.unipmn.it; S Marchisio - sara.marchisio@med.unipmn.it; M Panella* - panella@med.unipmn.it

* Corresponding author

Published: I July 2009

BMC Medicine 2009, 7:32 doi:10.1186/1741-7015-7-32

Received: 22 May 2009 Accepted: I July 2009

This article is available from: http://www.biomedcentral.com/1741-7015/7/32

© 2009 Barbieri et al.; licensee BioMed Central Ltd.

This is an open access article distributed under the terms of the Creative Commons Attribution License (http://creativecommons.org/licenses/by/2.0), which permits unrestricted use, distribution, and reproduction in any medium, provided the original work is properly cited.

Abstract

Background: A meta-analysis was performed to evaluate the use of clinical pathways for hip and knee joint replacements when compared with standard medical care. The impact of clinical pathways was evaluated assessing the major outcomes of in-hospital hip and knee joint replacement processes: postoperative complications, number of patients discharged at home, length of in-hospital stay and direct costs.

Methods: Medline, Cinahl, Embase and the Cochrane Central Register of Controlled Trials were searched. The search was performed from 1975 to 2007. Each study was assessed independently by two reviewers. The assessment of methodological quality of the included studies was based on the ladad methodological approach and on the New Castle Ottawa Scale. Data analysis abided by the guidelines set out by The Cochrane Collaboration regarding statistical methods. Meta-analyses were performed using RevMan software, version 4.2.

Results: Twenty-two studies met the study inclusion criteria and were included in the meta-analysis for a total sample of 6,316 patients. The aggregate overall results showed significantly fewer patients suffering postoperative complications in the clinical pathways group when compared with the standard care group. A shorter length of stay in the clinical pathway group was also observed and lower costs during hospital stay were associated with the use of the clinical pathways. No significant differences were found in the rates of discharge to home.

Conclusion: The results of this meta-analysis show that clinical pathways can significantly improve the quality of care even if it is not possible to conclude that the implementation of clinical pathways is a cost-effective process, because none of the included studies analysed the cost of the development and implementation of the pathways. Based on the results we assume that pathways have impact on the organisation of care if the care process is structured in a standardised way, teams critically analyse the actual organisation of the process and the multidisciplinary team is highly involved in the re-organisation. Further studies should focus on the evaluation of pathways as complex interventions to help to understand which mechanisms within the clinical pathways can really improve the quality of care. With the need for knee and hip joint replacement on the rise, the use of clinical pathways might contribute to better quality of care and cost-effectiveness.

Background

The use of hip and knee joint replacement (JR) has been steadily increasing during the last few years [1]. It is also expected that the pressure for use of JR will further increase in healthcare systems worldwide because of the ageing population and the related increased prevalence of osteoarthritis [2,3]. Although JR is a cost-effective treatment both from the clinical and patients' perspective, JR represents a significant cost to hospitals due to the continuous advances in prosthetic design and materials. This could be a critical issue in healthcare systems because of the decline in available funds for public healthcare [1,4,5]. As a result, from a public health perspective, adjustments in the care process are necessary for cost containment without compromising the quality of patient care [6].

Several methodologies to reduce the costs and to improve the management of these patients have been advocated. A major organisational strategy is a clinical pathway [7-12]. Clinical pathways, also known as care pathways or critical pathways, are a methodology for the mutual decision making and organisation of care for a well-defined group of patients during a well-defined period [7,10,13-15].

Although clinical pathways have been used since the 1980s, there is increasing debate about what they are and how they affect patients' care and outcomes. As a consequence their use in healthcare systems in high volume and costly care like JR is still jeopardised and evidence is needed to support public health decision makers in understanding the real impact of this methodology [9,10,15-20].

Therefore, this meta-analysis was performed to evaluate the use of JR clinical pathways when compared with standard medical care. Based on a previous review the impact of clinical pathways was evaluated assessing the major outcomes of in-hospital JR processes: postoperative complications, number of patients discharged at home, length of in-hospital stay (LOS) and direct costs [9].

Methods

Literature search

Medline, Cinahl, Embase and the Cochrane Central Register of Controlled Trials were searched using the following medical subject headings (MeSH) related to clinical pathways and joint replacement: critical pathways AND arthroplasty, replacement, hip AND arthroplasty, replacement, knee AND joint prosthesis. Secondly, a non-MeSH search was performed, based on the following search string: ('clinical pathway' OR 'critical pathway' OR 'care map' OR 'clinical path' OR 'multidisciplinary approach') AND (arthroplasty OR replacement OR prosthesis OR joint OR knee OR hip). The search was limited to articles published between 1975 and 2007, because the first clinical pathways in healthcare originated in the 1980s [21]. No language restrictions were used. The details are reported in the methods for identification of studies in the search strategy file (Additional file 1). The authors of relevant studies were contacted for further information. One author replied that the data was not available [22]. Three authors provided the original data [6,10,11]. The other authors did not reply. The review protocol was not published prior to the study.

Study inclusion/exclusion criteria

Randomised controlled trials (RCT), controlled clinical trials (CCT, including pseudo-randomised and controlled before-after designs), interrupted time series, cohort and case-control studies were included in the meta-analysis. Studies were considered randomised when it was specifically stated in the text, although the method of randomisation was not always adequately described. Trials were defined as pseudo-randomised when individuals were assigned to alternative forms of treatment using quasi-randomised methods of allocation such as alternation, date of birth or case record numbers. All the included studies compared the care provided through the clinical pathways with standard medical care. Studies were included when at least one of the following outcome indicators have been evaluated: frequency of postoperative complications (complications were defined as factors affecting recovery that required re-admission or prolonged hospital stay such as wound infections, chest infections, pulmonary oedema, deep vein thrombosis, joint dislocation and manipulation, pressure ulcers and urinary tract infections), frequency of patients discharged at home (expressed as a rate), LOS (defined as the number of days of hospitalisation from admission/surgery to discharge from the acute hospital; the Weighted Mean Difference (WMD) of the LOS was used in the study as a synthetic measure of the LOS differences observed in the two groups) and direct costs (referred to total cost of acute hospitalisation such as operating room, patient care unit, medications and supplies: in order to compare clinical pathways with usual care the costs were measured in United States dollars (US\$) divided by 10,000 and expressed as WMD). One of eight of the included studies did not report the costs in US\$ [23]. Therefore its costs were converted using the official exchange rate of the year of the study (year 1998). The costs were adjusted according to the United States inflation rate of the period of the studies (years 1995 to 2000) and the costs were actualised to year 2000 (mean inflation rate = 2.8% per year). Articles that were strictly descriptive (review articles, historical and theoretical articles), articles with no control group, articles that did not assess at least one of the four outcomes and non-specific articles (for example, JR in hip fracture, JR in femoral neck fracture) were excluded. For continuous variables, since means are influenced by extremes of values, the studies that did not report the

standard deviations were also excluded from this metaanalysis [16].

Outcome measures

The purpose of this research was to combine the results of the published studies on clinical pathways for JR in order to have a total vision of the effects of their implementation. Because clinical pathways are a complex intervention to keep the structure, the multidisciplinary team process and the follow-up of the outcomes of a specific care process alive, the results of the meta-analysis were based on the four outcome measures that have been described before (postoperative complications, discharge to home, LOS and costs) [15]. According to the literature the chosen outcomes were potentially the more suitable measures to describe the effect of the clinical pathways for JR among the endpoints available in the included studies.

Data extraction and quality assessment

The author, the publication year and country, the sample size, the characteristics of the population studied (age, sex, race, primary diagnosis, ASA score, Charlson score, pain score, operation type, etc.), study design, type of control and outcome measures were recorded [24,25]. Each study was assessed independently by one Italian and one Belgian reviewer. Two reviewers screened all the titles, abstracts and keywords of publications identified by the searches to assess their eligibility. The reviewers were blinded to the names of the authors, institution where the work had been carried out, and the journal. Two reviewers independently assessed the methodological quality of all the included studies and recorded the findings.

Discrepancies between reviewers' assessments of the publications, conceptual problems on the pathway intervention or methodological and statistical problems were solved through discussion with the overall research team. The overall international research team included orthopaedic surgeons, public health specialists, clinical pathway experts, biostatisticians and experts in research methodologies. The assessment of methodological quality of the included studies was based on the Jadad methodological approach for RCT and CCT and the New Castle Ottawa Scale for the case-control studies, cohort studies and time interrupted series [26,27]. The Jadad approach is a five-point scale that assigns points to each study on the basis of the quality of the randomisation generation (0-2)points), of the blinding process (0-2 points) and of the description of withdrawals and dropouts (0-1 point). In general a total score of 3 or more points is achieved only by high quality studies. The New Castle Ottawa Scale is a nine-point scale that assigns points on the basis of the process of selection of the cohorts or of the case and of the controls (0-4 points), of the comparability of the cohorts or of the case and of the controls (0-2 points), and of the identification of the exposure and of the outcomes of study participants (0–3 points). All the studies that met the inclusion criteria (see above) but did not get any points from the assessment of the methodological quality were excluded.

Data analysis

Data analysis abided by the guidelines set out by The Cochrane Collaboration regarding statistical methods [28]. For dichotomous variables, the relative treatment effect was expressed as relative risk with 95% confidence levels (95%CI). For the meta-analysis of continuous variables, the WMD with 95%CI was used. The weighting procedure took the within study variance around the mean into account to calculate the studies' contribution to the overall results. Since means are influenced by extreme of values, this analysis could use the means only if the standard deviations were also provided. A P-value < 0.05 was used as the significance threshold. Statistical heterogeneity of the data was quantified using the I² statistic [29]. For all the outcomes the 'random effects' method was used, based upon intention to treat data from individual studies. The results for each measure outcome were presented separately for randomised and non-randomised studies. The results were represented with the Forest plot, which showed the strength of the evidence: in the plot the lefthand column listed the names of the studies, the righthand column showed the measure of effect (expressed as odds ratios with 95%CI). According to the test the overall meta-analyses were considered to not have any significant effects at the given level of confidence when the overall diamonds overlapped the line of no-effect results. Potential publication bias was assessed using funnel plots. A funnel plot is a scatterplot of the treatment effects estimated from individual studies (horizontal axis) against a measure of study size (vertical axis). Treatment effects were expressed as risk ratio (RR) or weighted mean difference. Measure of study size was expressed as the reciprocal of studies' standard error [30]. All meta-analyses were performed using RevMan software, version 4.2 [31].

Results

Description of the studies

The search strategy found a total of 479 records, but only 20 were articles published between 1975 and 2007 and which met the study inclusion criteria; these were included in the meta-analysis for a total sample of 6,316 patients, as shown in Figure 1[6,10,11,22,23,32-46]. The papers of Brunenberg *et al.* [6] and Macario *et al.* [37] reported the results of applying clinical pathways on two cohorts of patients, divided by hip and knee arthroplasty. Because of this we included in the meta-analysis the four studies separately and we coded them as 'Brunenberg Hip', 'Brunenberg Knee', 'Macario Hip' and 'Macario Knee'. So a total of 22 studies, out of the 20 publications

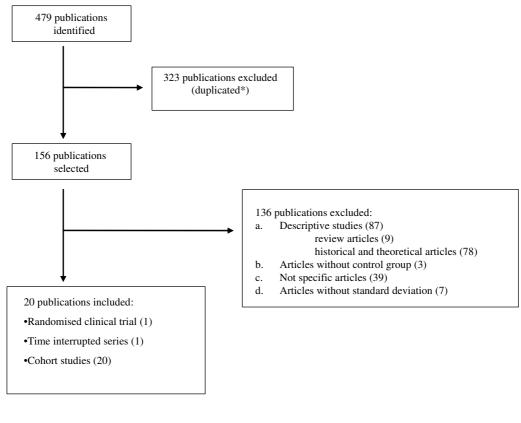


Figure I Flowchart of the selection of the studies.

selected, were available for the meta-analysis. Two publications reported results of multi-centre design whereas twenty were single-centre studies [see Additional file 2]. In detail the study designs included one RCT [32], one interrupted time series [11] and twenty cohort studies [6,10,22,23,33-46]. Twelve of the twenty-two studies concerned a knee arthroplasty patient group, six a hip arthroplasty patient group and four both. Thirteen studies were based in the United States, two in Australia, one in Belgium, one in Italy, two in The Netherlands, one in New Zealand, one in Spain and one in Taiwan. The setting characteristics of the studies (that is, hospital size and urban/rural typology, education, living situation) were not fully reported.

Effect of clinical pathways: postoperative complications

In Figure 2 the results concerning the effect of the implementation of clinical pathways on the incidence of postoperative complications are reported (deep venous thrombosis, pulmonary embolism, manipulation, superficial infection, deep infection, heel decubitus). The aggregate overall results showed significantly fewer patients suffering postoperative complications in the clinical pathways group when compared with the standard care group (RR = 0.68, 95%CI = 0.51–0.92, P = 0.01; $I^2 = 47.2$ P = 0.04). The funnel plot showed a relatively symmetric distribution but not a distinctive funnel form (Figure 3). In detail, in the 10 cohort studies [22,33,34,36,38,40-43,45] that included a total sample of 2,872 patients, a significant trend toward fewer postoperative complications in the clinical pathway group has been shown (RR = 0.73, 95%CI = 0.53–0.99, P = 0.05). A significant reduction in complication rates in the clinical pathway group was also shown in the randomised trial by Dowsey *et al.* [32], which included 163 patients (RR = 0.39, 95%CI = 0.19–0.77, P = 0.007).

Effect of clinical pathways: discharge to home

As shown in Figure 4, the seven cohort studies [33-36,44-46], which included 2,107 patients, did not report any significant differences in ratios of discharge to home (RR = 0.77, 95%CI = 0.54–1.10, P = 0.15; $I^2 = 91.8\%$, P < 0.00001). The funnel plot is shown in Figure 5.

Effect of clinical pathways: LOS

LOS was used as an indicator in 13 studies (aggregated total study sample of 2,553 patients) [6,10,11,23,35-37,39,41,44,45]. As shown in Figure 6, a significantly shorter LOS in the clinical pathway group was observed both in the results of the cohort study designs (WMD = -

Study r sub-category	Care pathw ay n/N	Standard care n/N	RR (random) 95% Cl	Weight %	RR (random) 95% Cl
1 Cohort studies					
Mauerhan D	23/591	1/191		→→ 2.08	7.43 [1.01, 54.68]
Healy W	4/103	2/56		- 2.87	1.09 [0.21, 5.75]
Ho D	5/60	2/30		- 3.15	1.25 [0.26, 6.07]
Nammack L (H)	4/31	5/24		4.96	0.62 [0.19, 2.06]
Teeny	6/55	5/55		5.49	1.20 [0.39, 3.70]
Scranton P	12/77	12/52		10.07	0.68 [0.33, 1.39]
Mabrey JD	8/24	10/11	_ 	12.27	0.37 [0.20, 0.67]
Pearson S	30/119	15/58		13.54	0.97 [0.57, 1.66]
Fisher	34/553	41/340	_ 	15.83	0.51 [0.33, 0.79]
Pennington JM	67/261	59/181		19.26	0.79 [0.59, 1.06]
ubtotal (95% Cl)	1874	99	•	89.51	0.73 [0.53, 0.99
otal events: 193 (Care pathwa	6.37, df = 9 (P = 0.06), l ² = 4	5.0%			
est for overall effect: Z = 2.00	. ,				
2 RCT	. ,	0.0 / 5.1		40.45	
2 RCT Dow sey M	10/92	20/71	<u> </u>	10.49	0.39 [0.19, 0.77]
2 RCT	92 r), 20 (Standard care) icable	20/71 7		10.49 10.49	0.39 [0.19, 0.77] 0.39 [0.19, 0.77

Figure 2 Meta-analysis of studies evaluating the effect of clinical pathways and standard care on postoperative complications.

2.67, 95%CI = (-)3.40-(-)1.94 days, P < 0.00001) and of the interrupted time series design [11] (WMD = (-)2.24, 95%CI = (-)3.77-(-)0.70 days; P = 0.004). So the overall results showed a significantly shorter LOS for the clinical pathways group when compared with usual care (WMD = -2.61, 95%CI = (-)3.29–(-)1.94 days, P < 0.00001; I² = 90,9%, *P* < 0.00001). The funnel plot is shown in Figure 7.

The studies that did not report the standard deviation [22,32-34,38,40,42,43,46] found a shorter LOS in the clinical pathway group compared with the standard care group (overall mean LOS of 479 days vs. 666 days) and in seven studies [22,32-34,38,40,43] the reported differences were strongly significant (P < 0.01).

Effect of clinical pathways: hospitalisation costs

The costs during hospitalisation were analysed in eight cohort studies, including an overall sample of 934 patients. These studies [6,23,36,37,45] showed significant differences in hospitalisation costs when comparing the clinical pathways with non-pathway based care. In particular, lower costs during hospital stay were associated with the use of the clinical pathways, as shown in Figure 8 (WMD = (-)1.54, 95%CI = (-)1.99-(-)1.09, P < 0.00001; $I^2 = 97,4\%$, P < 0.00001). The relative funnel plot is shown in Figure 9.

Also, in the studies in which the standard deviations were not reported [22,33,34,42] lower mean hospitalisation costs were observed in the clinical pathway group (US\$19.401 vs. US\$22.891) and in three [22,33,34] studies the observed differences were statistically significant.

Discussion

The main finding that emerged from this meta-analysis is that clinical pathways can effectively improve the quality of the care provided to the patients undergoing JR. The clinical pathways improved the analysed range of selected outcomes (LOS, postoperative complications, discharge to home, hospitalisation cost). We would suggest that this was due to the standardisation of the process of care, even if the knowledge about the mechanisms through which pathways work is insufficient and the evidence determined by meta-analysis is always exploratory in nature and should be considered with caution [47].

A strongly significant reduction in the LOS after implementation of the clinical pathway was observed, and even if it can be argued that a general trend towards a continuous reduction of LOS has been existing in actual systems of care (from 1993 to 1999, the mean hospital stay in acute setting/wards for ankle JR dropped from 6.3 to 4.2 days) [48], this was not observed in the control group.

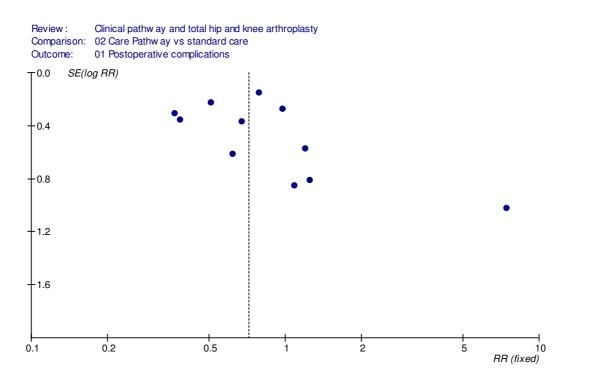


Figure 3 Funnel plot analyses (postoperative complications).

Study or sub-category	Care pathw ay n/N	Standard care n/N	RR (random) 95% Cl	Weight %	RR (random) 95% Cl
01 Cohort studies					
Healy W	1/103	34/56		2.83	0.02 [0.00, 0.11]
Ireson	7/64	11/64		8.84	0.64 [0.26, 1.54]
Mabrey JD	15/24	11/11		16.48	0.65 [0.47, 0.90]
Fisher	78/553	82/340		17.15	0.58 [0.44, 0.77]
Woo	37/37	21/30		17.66	1.42 [1.12, 1.80]
Wammack L (H)	25/31	24/24		18.23	0.81 [0.68, 0.98]
Walter FL	323/455	186/315	-	18.81	1.20 [1.08, 1.34]
Subtotal (95% CI)	1267	84		100.00	0.77 [0.54, 1.10
Fotal events: 486 (Care pathw Fest for heterogeneity: Chi ² = Fest for overall effect: Z = 1.4	72.94, df = 6 (P < 0.00001), P	= 91.8%			
Fotal (95% Cl) Fotal events: 486 (Care pathw Fest for heterogeneity: Chi² =		8 4 = 91.8%	•	100.00	0.77 [0.54, 1.10

Figure 4 Meta-analysis of studies evaluating the effect of clinical pathways and standard care on discharge-to-home rates.

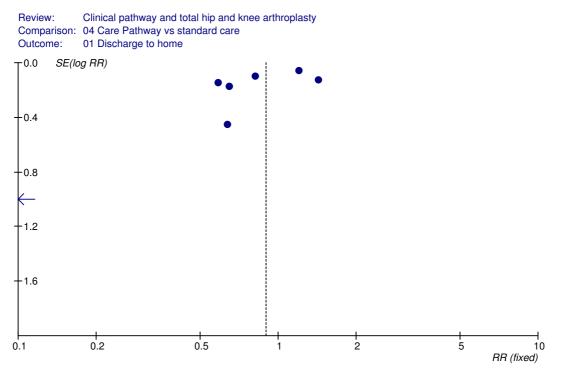


Figure 5 Funnel plot analyses (discharge to home).

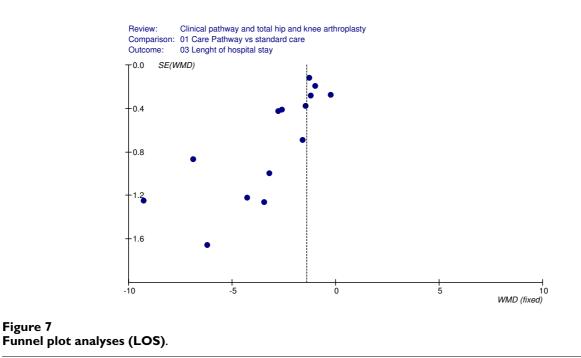
Clinical pathway and total hip and knee arthroplasty
01 Care Pathway vs standard care
03 Lenght of hospital stay

Study or sub-category	Ν	Care pathway Mean (SD)	Ν	Standard care Mean (SD)	WMD (random) 95% CI	Weight %	WMD (random) 95% Cl
01 Cohort studies							
Mabrey JD	24	4.70(1.40)	11	10.90(5.40)	-	3.02	-6.20 [-9.44, -2.96]
Brunenberg (h)	48	5.96(8.30)	50	9.44(2.70)	_	4.29	-3.48 [-5.94, -1.02]
Munoz	74	10.12(3.18)	98	19.41(11.78)	♠──	4.33	-9.29 [-11.73, -6.85]
Wammack L (H)	31	5.00(1.60)	24	9.30(5.80)	_	4.44	-4.30 [-6.69, -1.91]
Brunenberg (k)	30	4.87(3.10)	32	11.75(3.70)		6.14	-6.88 [-8.58, -5.18]
Lin YK	69	9.10(1.90)	53	11.90(2.60)	-	8.72	-2.80 [-3.63, -1.97]
Pennington JM	261	10.30(3.40)	181	12.90(4.70)	-	8.81	-2.60 [-3.40, -1.80]
Ireson	64	6.69(2.10)	64	8.14(2.10)	+	9.00	-1.45 [-2.18, -0.72]
Macario H	107	5.93(1.50)	144	7.15(2.86)	+	9.43	-1.22 [-1.77, -0.67]
Panella M	57	12.81(1.04)	43	13.07(1.55)	4	9.46	-0.26 [-0.80, 0.28]
Macario K	63	5.65(0.91)	120	6.66(1.68)	-	9.75	-1.01 [-1.39, -0.63]
Walter FL	455	3.20(1.23)	315	4.50(1.74)	-	9.95	-1.30 [-1.52, -1.08]
Subtotal (95% CI)	1283		1135		•	87.36	-2.67 [-3.40, -1.94]
Test for heterogeneity: Chi ² = Test for overall effect: Z = 7.19			2.1%				
02 Time interrupted series							
Vanhaecht K First	32	12.10(3.56)	26	15.30(3.93)	_ 	5.46	-3.20 [-5.15, -1.25]
Vanhaecht K Second	45	10.50(1.83)	32	12.10(3.56)		7.18	-1.60 [-2.94, -0.26]
Subtotal (95% CI)	77		58		•	12.64	-2.24 [-3.77, -0.70]
Test for heterogeneity: $Chi^2 =$ Test for overall effect: $Z = 2.86$							
Total (95% CI)	1360		1193		•	100.00	-2.61 [-3.29, -1.94]
Test for heterogeneity: Chi ² = Test for overall effect: Z = 7.60			0.9%				
·				-	10 -5 0 5	10	
					Favours treatment Favours con	trol	

Figure 6

Meta-analysis of studies evaluating the effect of clinical pathways and standard care on LOS.

Figure 7



Most of the cohort studies used historical control groups (and therefore potentially susceptible to the bias due to trends in LOS) many authors enrolled consecutive cases in the control groups and this reduced the risk that some cases were missed or excluded, which may have influenced the outcome. Moreover, clinical pathways showed their positive impact on LOS also when applied to other conditions; therefore it is reasonable to think that the reduction of LOS in JR was a consequence of the better organisation of the care when implementing clinical pathways [10,12,18].

The positive effect of clinical pathways on the organisation of the care was also observed in the other measured outcomes. A possible adverse consequence of an over-

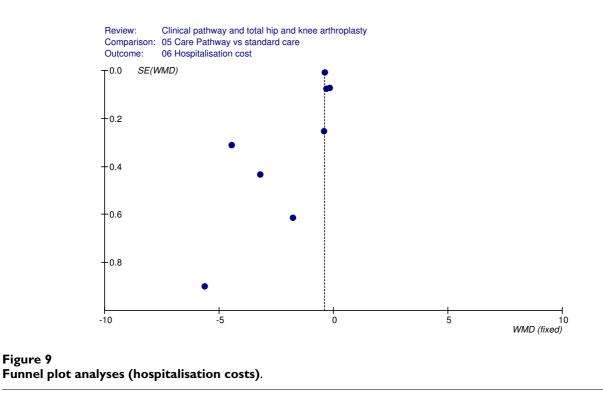
stretched reduction in LOS could have been an increased rate of postoperative complications, because of the reduction of the level of care. The opposite was found in this meta-analysis. The use of clinical pathways significantly decreased the number of postoperative complications, and this was observed for all the complications including deep venous thrombosis, pulmonary embolism, manipulation, superficial and deep infections and heel decubitus, therefore it is possible to conclude that both reduction of LOS and clinical outcome improvements can be attributed to a better organisation of care.

This can also explain the observed reduction in costs while using clinical pathways. An inappropriate process of care can lead to negative clinical outcomes and to a long LOS.

udy sub-category	Ν	Care pathway Mean (SD)	Ν	Standard care Mean (SD)	WMD (random) 95% Cl	Weight %	WMD (random) 95% CI
Wammack L (H)	31	5.27(1.16)	24	10.90(4.28)	_ _	4.73	-5.63 [-7.39, -3.87]
Mabrey JD	24	4.07(1.63)	11	5.86(1.71)		7.68	-1.79 [-2.99, -0.59]
Macario H	63	6.91(2.51)	120	10.14(3.21)	-	10.60	-3.23 [-4.07, -2.39]
Macario K	107	7.74(1.38)	144	12.22(3.36)	+	12.92	-4.48 [-5.09, -3.87]
Ireson	64	6.47(1.25)	64	6.91(1.58)	-	14.04	-0.44 [-0.93, 0.05]
Brunenberg (k)	30	0.28(0.37)	32	0.60(0.18)	-	16.57	-0.32 [-0.47, -0.17]
Brunenberg (h)	48	0.34(0.47)	50	0.52(0.13)	-	16.60	-0.18 [-0.32, -0.04]
Lin YK	69	0.76(0.03)	53	1.16(0.04)	•	16.86	-0.40 [-0.41, -0.39]
otal (95% CI)	436		498		•	100.00	-1.54 [-1.99, -1.09]
otal (95% CI) est for heterogeneity: Chi		7 (P < 0.00001), I ² = 97.4			•	100.00	-1.54 [-1.99, -1.09]

Figure 8 Meta-analysis of studies evaluating the effect of clinical pathways and standard care on hospitalisation costs.

Figure 9



This was avoided in the hospitals using clinical pathways. Unfortunately the majority of the studies included in this meta-analysis reported a reduction of hospitalisation costs without specifying the single costs of the specific elements of the process of care, so it is not possible to conclude that the reduction of the costs was achieved by a more appropriate process of care or simply by a generic reduction of the stay. The rate of patients discharged to home was not significantly increased by the use of clinical pathways and this is a possible weakness of the findings.

This meta-analysis has some further limitations. Most of the reviewed studies were performed in academic hospitals and some studies used small sample sizes, therefore a patient selection could have occurred. This could reduce the generalisation of the results but not their strength because patients included in the clinical pathways group did not differ from the patients treated with usual care in age, sex and clinical co-morbidities. Moreover, from a methodological perspective, when evaluating aggregate results, it is easy to forget that most of the included studies were not randomised trials [49]. Despite this, if only one RCT was included in the meta-analysis, the analysed cohort studies showed high quality scores and this helped to ensure the internal validity of the research. The majority of the included studies were performed at single sites, so therefore the same staff could have treated both cases and controls with a possible contamination bias. Adopting part of the pathways in usual care if pathways are effective could simply lead to a reduction of the effects of pathways that in this study remain strongly significant.

As has been reported, the funnel plots showed a relatively symmetric distribution, but the point cloud did not have a distinctive funnel form. This was probably due to the relatively high heterogeneity and to the small number of the primary studies included in the meta-analysis. Therefore a publication bias may have also occurred. This risk is implicit in all meta-analyses or review studies because it is easy to understand that original studies that show no benefit or worse outcome when comparing a new technique with usual care are less likely to be published [47,50]. Two of the included studies [34,42] reported the effects of the clinical pathway together with other hip/knee implant standardisation programmes, and Dowsey et al. [32] used pathways in association with a pre-admission information seminar for the patients, which could have further increased the statistical heterogeneity of the results. A random effects analysis was performed in order to control this heterogeneity and to increase the strength of the observed findings [51-53].

The purpose of this study was to give a global vision of the impact of hospital clinical pathways for JR. Some limitations are raised from the nature of clinical pathways that are complex interventions in which is difficult to determine which active components are the determinants of the observed effects [20]. Only a few studies reported on how the clinical pathways were implemented and used at each site, so it is possible that some of the included studies were evaluating different active components with different effects. Moreover, from a health-service research perspective, hospitals are not static environments in which

clinical pathways are simply developed and applied but the implementation of clinical pathways is often concurrent with other organisational initiatives that could interact with pathways, enhancing or reducing their effects. It should also be noted that the resources consumed for the development and implementation of clinical pathways were not included in the costs analysis of the studies included in the meta-analysis and this could be a critical issue when applying clinical pathways to low volume hospitals [47].

Conclusion

Despite the possible limitations, the results of this metaanalysis show that clinical pathways can significantly improve the quality of care. It is not possible to conclude that the implementation of clinical pathways is a costeffective process, because none of the included studies analysed the cost of the development and implementation of the pathways. The active component of clinical pathways remains unclear in most of the publications. Based on this meta-analysis, the overall pathway literature and the international experience of this research team, we assume that pathways have an impact on the organisation of care if the care process is structured in a standardised way, teams critically analyse the actual organisation of the process and the multidisciplinary team is highly involved in the re-organisation. Further studies should focus on the evaluation of pathways as complex interventions and are needed to further help understand which mechanisms within the clinical pathways can really improve the quality of care.

List of abbreviations

CCT: controlled clinical trial; JR: joint replacement; LOS: length of in hospital stay; MeSH: medical subject headings; RCT: randomised controlled trial; RR: risk ratio; THA: total hip arthroplasty; TKA: total knee arthroplasty; WMD: weighted mean difference.

Competing interests

The authors declare that they have no competing interests.

Authors' contributions

AB and PV searched for and selected the publications. KV and SM extracted and analysed the data. MP conceived of the study and wrote the paper. SW and FF participated in the study design and its coordination and helped to draft the manuscript and discuss the results. All authors read and approved the final manuscript.

Authors' information

MP is the President of the European Pathway Association, E-P-A <u>http://www.E-P-A.org</u>, KV is the Secretary General of E-P-A and WS is the treasurer of E-P-A.

Additional material

Additional file 1

Search strategy. Click here for file [http://www.biomedcentral.com/content/supplementary/1741-7015-7-32-S1.doc]

Additional file 2

Descriptive information of studies included in the meta-analysis. Click here for file [http://www.biomedcentral.com/content/supplementary/1741-7015-7-32-S2.doc]

Acknowledgements

The authors thank Mrs Clare Gallagher, who revised the English version of this paper.

References

- Kurtz S, Mowat F, Ong K, Chan N, Lau E, Halpern M: Prevalence of primary and revision total hip and knee arthroplasty in the United States from 1990 through 2002. J Bone Joint Surg Am 2005, 87:1487-1497.
- Jones CA, Beaupre LA, Johnston DWC, Suarez-Almazor ME: Total joint arthroplasties: current concepts of patient outcomes after surgery. *Clin Geriatr Med* 2005, 21:527-541.
- Sokka T, Kautiainen H, Hannonen P: Stable occurrence of knee and hip total joint replacement in Central Finland between 1986 and 2003: an indication of improved long-term outcomes of rheumatoid arthritis. Ann Rheum Dis 2007, 66:341-344.
- Coyte PC, Yong W, Croxford R: Costs and outcomes associated with alternative discharge strategies following joint replacement surgery: analysis of an observational study using a propensity score. J Health Econ 2000, 9:907-929.
- American Academy of Orthopaedic Surgeons (AAOS): Information about hip replacements. 2002 [<u>http://www.aaos.org/research/stats/Hip_Facts.pdf</u>].
- Brunenberg DE, van Steyn MJ, Sluimer JC, Bekebrede LL, Bulstra SK, Joore MA: Joint recovery programme versus usual care: an economic evaluation of a clinical pathway for joint replacement surgery. Med Care 2005, 43:1018-1026.
- Pearson SD, Goulart-Fisher D, Lee TH: Critical pathways as a strategy for improving care: problems and potential. Ann Intern Med 1995, 123(12):941-948.
- Darer J, Pronovost P, Bass EB: Use and evaluation of critical pathways in hospitals. Eff Clin Pract 2002, 5:114-119.
 Kim S, Losina E, Solomon DH, Wright J, Katz JN: Effectiveness of
- Kim S, Losina E, Solomon DH, Wright J, Katz JN: Effectiveness of clinical pathways for total knee and total hip arthroplasty. Literature review. Journal Arthroplasty 2003, 18:69-74.
- Panella M, Marchisio S, Di Stanislao F: Reducing clinical variations with clinical pathways: do pathways work? Int J Qual Health Care 2003, 15:509-521.
- Vanhaecht K, Sermeus W, Tuerlinckx G, Witters I, Vandenneucker H, Bellemans J: Development of a clinical pathway for total knee arthroplasty and the effect on length of stay and in-hospital functional outcome. Acta Orthop Belg 2005, 71:439-444.
- Vanhaecht K, Bellemans J, De Witte K, Diya L, Lesaffre E, Sermeus W: Does the organisation of care process affect outcome in patients undergoing total joint arthroplasty? J Eval Clin Pract in press.
- European Pathways Association (EPA): Clinical/Care Pathways. Slovenia Board Meeting 2005 [http://www.e-p-a.org/ 000000979b08f9803/index.html].
- 14. Vanhaecht K, Bollmann M, Bower K, Gallagher C, Gardini A, Guezo J, Jansen U, Massoud R, Moody K, Sermeus W, Van Zelm RT, Whittle CL, Yazbeck AM, Zander K, Panella M: Prevalence and use of clinical pathways in 23 countries an international survey by the

European Pathway Association E-P-A.org. J Integr Care Pathways 2006, 10:28-34.

- Vanhaecht K, De Witte K, Sermeus W: The Impact of Clinical Pathways on the Organisation of Care Processes. Leuven: ACCO; 2007.
- 16. Kwan J, Sandercock P: In-hospital care pathways for stroke. Cochrane Database Syst Rev 2004, (4):CD002924.
- Dy SM, Garg P, Nyberg D, Dawson PB, Pronovost PJ, Morlock L, Rubin H, Wu AW: Critical pathway effectiveness: assessing the impact of patient, hospital care, and pathway characteristics using qualitative comparative analysis. *Health Serv Res* 2005, 40:499-516.
- Van Herck P, Vanhaecht K, Sermeus W: Effects of clinical pathways: do they work? | Integr Care Pathways 2004, 8:95-105.
- Panella M, Marchisio S, Gardini A, Di Stanislao F: A cluster randomized controlled trial of a clinical pathway for hospital treatment of heart failure: study design and population. BMC Health Serv Res 2007, 7:179.
- Panella M, Brambilla R, Marchisio S, Di Stanislao F: Reducing stroke in-hospital mortality: organized care is a complex intervention. Stroke 2008, 39:e186. Epub 2008 Sep 18
- 21. Zander K: Integrated care pathways: eleven international trends. | Integr Care Pathways 2002, 6:101-107.
- 22. Ho DM, Huo MH: Are critical pathways and implant standardization programs effective in reducing costs in total knee replacement operations? J Am Coll Surg 2007, **205**:97-100.
- Lin YK, Su JY, Lin GT, Tien YC, Chien SS, Lin CJ, Cheng YM, Lin SY: Impact of a clinical pathway for total knee arthroplasty. Kaohsiung J Med Sci 2002, 18:134-140.
- 24. Charlson ME, Pompei P, Ales KL, MacKenzie CR: A new method of classifying prognostic comorbidity in longitudinal studies: development and validation. J Chronic Dis 1987, 40:373-383.
- Little JP: Consistency of ASA grading. Anaesthesia 1995, 50:658-659.
- 26. Jadad AR, Moore RA, Carroll D, Jenkinson C, Reynolds DJ, Gavaghan DJ, McQuay HJ: Assessing the quality of randomized trials: is blinding necessary. *Control Clin Trials* 1996, **17**:1-12.
- 27. Higgins JPT, Green S: Cochrane Handbook for Systematic Reviews of Interventions 4.2.5. Chichester, UK: John Wiley & Sons, Ltd: The Cochrane Library; 2005.
- Mulrow CD, Oxman AD: Cochrane Collaboration Handbook, issue 3. Chichester, UK: John Wiley & Sons, Ltd: The Cochrane Library; 2001.
- 29. Higgins JP, Thompson SG, Deeks JJ, Altman DG: Measuring inconsistency in meta-analyses. *BMJ* 2003, **327**:557-560.
- Egger M, Schneider M, Davey Smith G: Meta-analysis spurious precision? Meta-analysis of observational studies. BMJ 1998, 316:140-144.
- 31. Cochrane Collaboration 2003 [http://news.cochrane.org/view/ item/review_one.jsp?j=990]. Oxford, UK
- 32. Dowsey MM, Kilgour ML, Santamaria NM, Choong PF: Clinical pathways in hip and knee arthroplasty: a prospective randomised controlled study. *Med J Aust* 1999, **170:**59-62.
- Fisher DA, Trimble S, Clapp B, Dorsett K: Effect of a patient management system on outcomes of total hip and knee arthroplasty. Clin Orthop Relat Res 1997, 345:155-160.
- 34. Healy WL, Iorio R, Ko J, Appleby D, Lemos DW: Impact of cost reduction programs on short-term patient outcome and hospital cost of total knee arthroplasty. J Bone Joint Surg Am 2002, 84:348-353.
- 35. Ireson CL: Clinical pathways: effectiveness in achieving patient outcomes. J Nurs Adm 1997, 27:16-23.
- Mabrey JD, Toohey JS, Armstrong DA, Lavery L, Wammack LA: Clinical pathway management of total knee arthroplasty. Clin Orthop Relat Res 1997, 345:125-133.
- Macario A, Horne M, Goodman S, Vitez T, Dexter F, Heinen R, Brown B: The effect of a perioperative clinical pathway for knee replacement surgery on hospital costs. Anesth Analg 1998, 86:978-984.
- 38. Mauerhan DR, Lonergan RP, Mokris JG, Kiebzak GM: Relationship between length of stay and dislocation rate after total hip arthroplasty. J Arthroplasty 2003, 18:963-967.
- Jimenez Munoz AB, Duran Garcia ME, Rodriguez Perez MP, Sanjurjo M, Vigil MD, Vaquero J: Clinical pathway for hip arthroplasty six years after introduction. Int J Health Care Qual Assur 2006, 19:237-245.

- 40. Pearson S, Moraw I, Maddern GJ: Clinical pathway management of total knee arthroplasty: a retrospective comparative study. Aust N Z J Surg 2000, 70:351-354.
- Pennington JM, Jones DP, McIntyre S: Clinical pathways in total knee arthroplasty: a New Zealand experience. J Orthop Surg (Hong Kong) 2003, 11:166-173.
- 42. Scranton PE: The cost effectiveness of streamlined care pathways and product standardization in total knee arthroplasty. J Arthroplasty 1999, 14:182-186.
- Teeny SM, York SC, Benson C, Perdue ST: Does shortened length of hospital stay affect total knee arthroplasty rehabilitation outcomes. J Arthroplasty 2005, 20:39-45.
- Walter FL, Bass N, Bock G, Markel DC: Success of clinical pathways for total joint arthroplasty in a community hospital. Clin Orthop Relat Res 2007, 457:133-137.
- 45. Wammack L, Mabrey JD: Outcomes assessment of total hip and total knee arthroplasty: critical pathways, variance analysis, and continuous quality improvement. *Clin Nurse Spec* 1998, 12:122-129.
- 46. Woo T, Bramwell M, Greenwood B, Gow S, Ackerman-Rainville R, Corradetti P, Wood S, Moreland J: Integrated systems to reduce length of stay for knee and hip joint replacement surgeries. Healthc Manage Forum 2000, 13:60-62.
- Rotter T, Kugler J, Koch R, Gothe H, Twork S, van Oostrum JM, Steyerberg EW: A systematic review and meta-analysis of the effects of clinical pathways on length of stay, hospital costs and patient outcomes. BMC Health Serv Res 2008, 8:265.
- Healthcare Cost and Utilization Project (HUCP net) 2001 [<u>http://hcupnet.ahrq.gov/]</u>. Agency for Healthcare Research and Quality, Rockville, MD
- Sermeus W, De Bleser L, Depreitere R, De Waele K, Vanhaecht K, Vlayen J: An introduction to clinical pathways. The Use of Clinical Pathways and Guidelines to Determine Physicians' Hospital Fees Prospectively: Easier Said Than Done 18A: [http://www.kce.fgov.be/ index nl.aspx?SGREF=5270&CREF=5362]. Brussels: Belgian Healthcare Knowledge Centre (KCE) KCE Reports
- Sutton AJ: Empirical assessment of effect of publication bias on meta-analyses. BMJ 2000, 320:1574-1577.
- Chalmers TC, Celano P, Sacks HS, Smith H: Bias in treatment assignment in controlled clinical trials. N Engl J Med 1983, 309:1358-1361.
- Deeks JJ, Dinnes J, D'Amico R, Sowden AJ, Sakarovitch C, Song F, Petticrew M, Altman DG, International Stroke Trial Collaborative Group; European Carotid Surgery Trial Collaborative Group: Evaluating non-randomised intervention studies. *Health Technol* Assess 2003, 7(27):iii-x.
- 53. Sacks H, Chalmers TC, Smith H Jr: Randomized versus historical controls for clinical trials. Am J Med 1982, 72:233-240.

Pre-publication history

The pre-publication history for this paper can be accessed here:

http://www.biomedcentral.com/1741-7015/7/32/prepub

